FA Series for Large Backup Current Capacitors

The FA series is suitable for supplying a large current in a short time.

These capacitors are ideal for momentarily backing up a high-current, short-time load in an electronic system (in the event of momentary power failure).

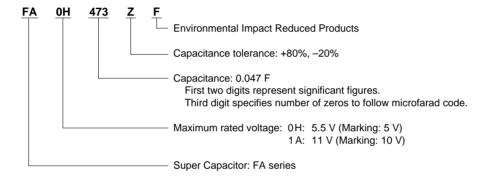
Features

- Extremely low equivalent series resistance (ESR) ideal for supplying backup current of 10 mA to 1 A for a short time
- · High breakdown voltage (maximum operating voltage: 11 V) that can drive microcomputers and actuators

Applications

Momentary backup of microcomputers and DRAMs and auxiliary power supply of mechanical systems (motors, relays, electromagnetic valves)

Part Number System



Super Capacitors Vol.04

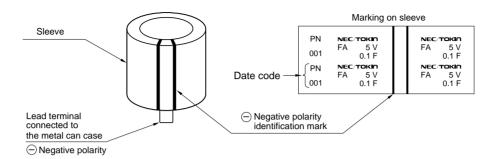


[•]All specifications in this catalog and production status of products are subject to change without notice. Prior to the purchase, please contact NEC Tokin for updated product data.

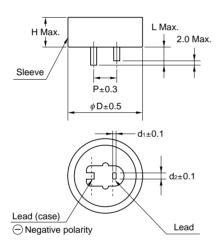
Please request for a specification sheet for detailed product data prior to the purchase.

[●]Before using the product in this catalog, please read "Precautions" and other safety precautions listed in the printed version catalog.

Markings



Dimensions



Part No.		Weight					
Part No.	D	Н	Р	d ₁	d ₂	L	g (oz)
FA0H473ZF	16.0	15.5	5.1	0.4	1.2	5.0	6.2
	(0.630)	(0.610)	(0.2)	(0.016)	(0.047)	(0.197)	(0.219)
FA0H104ZF	21.5	15.5	7.6	0.6	1.2	5.5	12
	(0.846)	(0.610)	(0.3)	(0.024)	(0.047)	(0.217)	(0.423)
FA0H224ZF	28.5	16.5	10.2	0.6	1.4	9.5	25
	(1.122)	(0.650)	(0.4)	(0.024)	(0.055)	(0.374)	(0.882)
FA0H474ZF	36.5	16.5	15	0.6	1.7	9.5	42
	(1.437)	(0.650)	(0.591)	(0.024)	(0.067)	(0.374)	(1.482)
FA0H105ZF	44.5	18.5	20	1.0	1.4	9.5	65
	(1.752)	(0.728)	(0.787)	(0.039)	(0.055)	(0.374)	(2.293)
FA1A223ZF	16.0	25.0	5.1	0.4	1.2	5.0	7.5
	(0.630)	(0.984)	(0.2)	(0.016)	(0.047)	(0.197)	(0.265)
FA1A104ZF	28.5	25.5	10.2	0.6	1.4	9.5	32
	(1.122)	(1.004)	(0.4)	(0.024)	(0.055)	(0.374)	(1.129)
FA1A224ZF	36.5	27.5	15	1.0	1.4	9.5	55
	(1.437)	(1.083)	(0.591)	(0.039)	(0.055)	(0.374)	(1.940)
FA1A474ZF	44.5	28.5	20	1.0	1.4	9.5	83
	(1.752)	(1.122)	(0.787)	(0.039)	(0.055)	(0.374)	(2.928)

Note: Weight values are typical.

Standard Ratings

Part Number	Max. Rated Voltage (VDC)	Nominal Capacitance Charge System (F)	Discharge System (F)	Max. Current at 30 minutes (mA)	Max. ESR (at 1 kHz) (Ω)
FA0H473ZF	5.5	0.047	0.075	0.071	20
FA0H104ZF	5.5	0.1	0.16	0.15	8
FA0H224ZF	5.5	0.22	0.35	0.33	5
FA0H474ZF	5.5	0.47	0.75	0.71	3.5
FA0H105ZF	5.5	1.0	1.6	1.5	2.5
FA1A223ZF	11	0.022	0.035	0.066	20
FA1A104ZF	11	0.1	0.16	0.30	8
FA1A224ZF	11	0.22	0.35	0.66	6
FA1A474ZF	11	0.47	0.75	1.41	4

Super Capacitors Vol.04



[•] All specifications in this catalog and production status of products are subject to change without notice. Prior to the purchase, please contact NEC Tokin for updated product data.

Please request for a specification sheet for detailed product data prior to the purchase.

[●]Before using the product in this catalog, please read "Precautions" and other safety precautions listed in the printed version catalog.



Specifications: FA Series

Item			Test Conditions Conforming to JIS C 5102 ⁻¹⁹⁹⁴		
Operating Temperature Range		–25°C to 70°C		00.110111111111111111111111111111111111	
Maximun Rated Voltage		5.5 VDC, 11.0 VDC			
Nominal Capacitance Range		Refer to standard ratin	gs		
Capacitance Allowance		+80 %, –20 %	-	Refer to characteristics measuring conditions	
Equivalent Series Resistance		Refer to standard ratin	gs	Refer to characteristics measuring conditions	
Current (30-minute value)		Refer to standard ratin	gs	Refer to characteristics measuring conditions	
At min. temp		Capacitance	Conforms to 7.14		
Temperature Variation of Characteristics	(-25°C) Step 2)	Equivalent Series Resistance	Not to exceed 3 times initial value	Phase 1: +25±2.0°C	
	At max. temp.	Capacitance	Not to exceed 150 % of initial value	Phase 2 : -25±2.0°C	
		Equivalent Series Resistance	Not to exceed initial requirement	Phase 3: +25±2.0°C Phase 4: +70±2.0°C	
	\ Step 4/	Current at 30 minutes	Not to exceed 1.5 CV (mA)	Phase 5 : +25±2.0°C	
	At room temp.	Capacitance	Not to change more than ±20 % from initial value		
	(+25°C) Step 5)	Equivalent Series Resistance	Not to exceed initial requirement		
		Current at 30 minutes	Not to exceed initial requirement		
Lead Strength (Tensile)		No loosening nor perm	nanent damage of the leads	Conforms to 8.1.2 (1) 5.5 VDC 0.047 F to 0.022 F: 1 kg 10 sec 0.47 F to 1.0 F: 2.5 kg 10 sec 0.022 F to 0.1 F: 1 kg 10 sec 0.22 F to 0.47 F: 2.5 kg 10 sec	
		Capacitance	Meet initial requirement	Conforms to 8.2.3	
Vibration Resistance		Equivalent Series Resistance Meet initial requirement		Frequency: 10 to 55 Hz	
		Current at 30 minutes	Meet initial requirement	Test duration: 6 hours	
Solderability		3/4 or more of the pin	surface should be covered with new solder	Conforms to 8.4 245 ± 5°C, 5 ± 0.5 sec. Immersion depth: 2.5 mm from body	
Soldering Heat Resistance		Capacitance	Meet initial requirement	Conforms to 8.5	
		Equivalent Series Resistance	Meet initial requirement	260 ±10°C, 10 ±1 sec.	
		Current at 30 minutes	Meet initial requirement	Immersion depth: 2.5 mm from body	
Temperature Cycle		Capacitance	Meet initial requirement	Conforms to 9.3	
		Equivalent Series Resistance Meet initial requirement		 Temperature conitiom: -25°C → normal temperature →+70°C normal temperature Number of cycles : 5 cycles 	
		Current at 30 minutes Meet initial requirement			
Humidity Resistance		Capacitance	More than 90 % of initial requirement	Conforms to 9.5	
		Equivalent Series Resistance	Not to exceed 120 % of initial requirement	40 ± 2°C, 90 to 95 % RH	
		Current at 30 minutes	Not to exceed 120 % of initial requirement	240 ± 8 hours	
High Temperature Load		Capacitance More than 85 % of initial requirement Equivalent Series Resistance Not to exceed 120 % of initial requirement		Conforms to 9.10 70 ± 2°C 5.5 V applied for 5 V type 11 V applied for 10 V type 1 000 ±48 hours	
		223 0. 00	7.22.22 23.3500 250 75 51 11.11.01 TO QUITOTION		

Super Capacitors Vol.04



All specifications in this catalog and production status of products are subject to change without notice. Prior to the purchase, please contact NEC Tokin for updated product data.

Please request for a specification sheet for detailed product data prior to the purchase.

Before using the product in this catalog, please read "Precautions" and other safety precautions listed in the printed version catalog.